

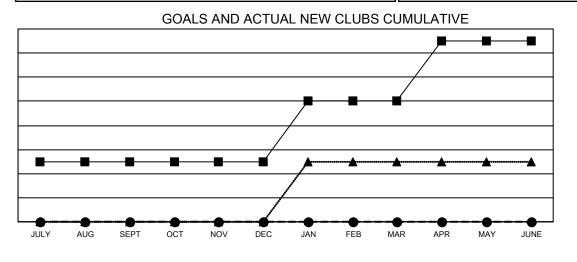
GAT MONTHLY MEMBERSHIP PROGRESS REPORT

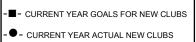
Multiple District 43

Results as of: 8/31/2020

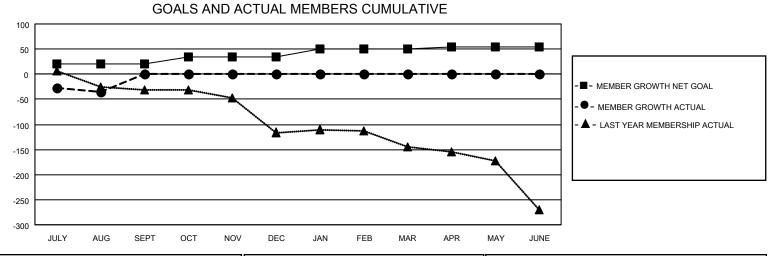
LOCATION: KENTUCKY

Clubs				Members					
RESULTS FOR 2020-2021				RESULTS FOR 2020-2021					
QUARTER	NEW CLUB GOAL	NEW CLUBS	DROPPED CLUBS	QUARTER	EMBER GROWTH NET GOAL	MEMBER GROWTH ACTUAL	DROPPED MEMBERS ACTUAL (including transfers)		
JULY/AUG/SEPT	1	0	0	JULY/AUG/SEPT	20	18	49		
OCT/NOV/DEC	0	0	0	OCT/NOV/DEC	15	0	0		
JAN/FEB/MAR	1	0	0	JAN/FEB/MAR	15	0	0		
APR/MAY/JUNE	1	0	0	APR/MAY/JUNE	5	0	0		





- LAST YEAR ACTUAL NEW CLUBS



DROPPED CLUBS: 0		9 CLUBS OF 159 ADDED 1 OR MORE	GENDER DISTRIBUTION		
		NEW MEMBERS	MALE	2,603 (67.51%)	
			FEMALE	1,253 (32.49%)	
DROPPED MEMBERS					
DECEASED	11	CLICK HERE FOR CUMULATIVE	TOTAL FAMILY UNIT MEMBERS		806
CLUB CANCELLED	0	MEMBERSHIP DATA	FAMILY MEMBERS PAYING HALF		
OTHER	38				413
TOTAL	49		DOLO		